

Photo No. 15 - Full rear view



Photo No. 1 – Side view



Photo No. 12 - Front view

This plan is based on measurements of the actual wagon as it existed in 1974 at the Circus World Museum in Baraboo, WI. Measurements on the drawings are actual. All photos were taked by Ed Grimminger.

101 Ranch Wild West Show Wagon No. 32

DATE: None

SCALE: 1/2" = 1

SCANNED & REVISED: 11/04/2004


Pg 1 of 8

Circus Model Builders

Drawn By
Ed Grimminger CMB#1137

DRAWING NUMBER

#0243



101 Real wild West No.32 L-162/4" Overall

W-8212" "H-72"

COLOR - ORANGE SIDES - ENDS UNDERGEARS - WHITE LETTERS 11" HIGH-GREEN WITH WHITE EDGING.

7×27 20×3

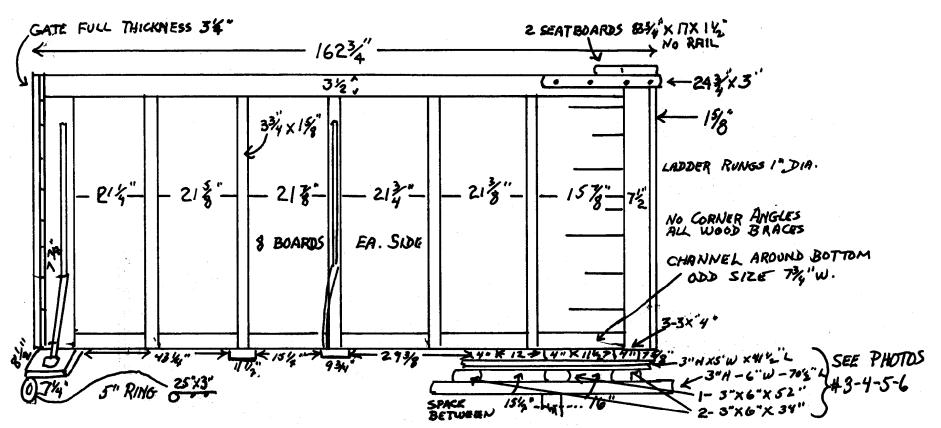
WHEELS W-6" H 88"W/TIRES HU857/2"D1A.

101 Ranch Wild West Show Wagon No. 32

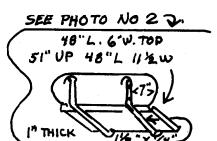
Pg 2 of 8

SCALE: 1/2" = 1'

SCANNED & REVISED: 11/04/2004



Footboard





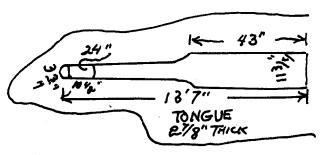


Photo No. 2 – Footboard

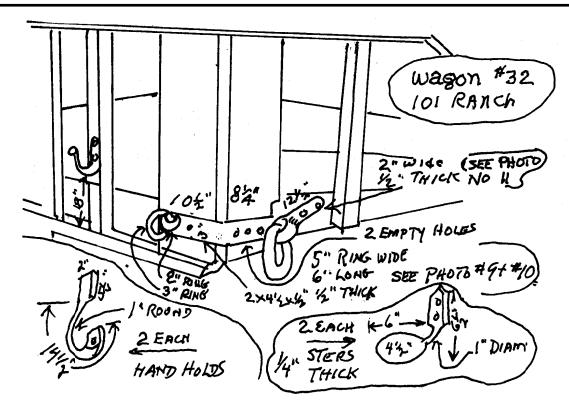
101 Ranch Wild West Show Wagon No. 32

Pg 3 of 8

SCALE: 1/2" = 1'

SCANNED & REVISED: 11/04/2004 DRAWING NUMBER #0243

© Copyright 1999-2004 by Circus Model Builders, Inc.



THIS BRACE GOES
ON BACK AND CENTER
DOST ON BOTH SDES
134, "W-TO!" DIAM - 34, "THICK

AND S

NOT ON TOP OF BRACE
WASHER+NUT ON BOTTOM
ETHER SIDEOS WA GON.
BACK BRACE 74, "WIDE
CENTER BRACE 934," WIDE



Photo No. 3 – Front view of front undergear




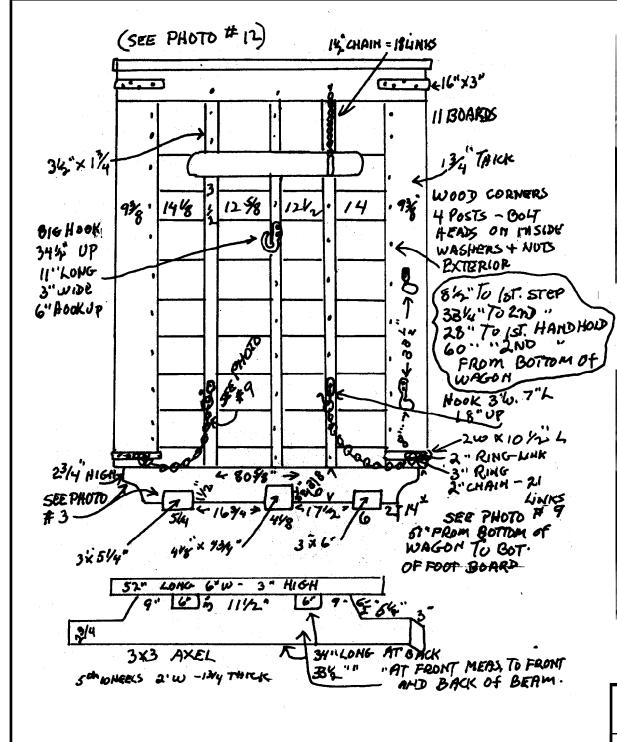
Photo No. 4 – Rear view of front undergear

101 Ranch Wild West Show Wagon No. 32

Pg 4 of 8

SCALE: 1/2" = 1'

SCANNED & REVISED: 11/04/2004






Photo No. 5 – Front undergear, fifth wheel and tongue arrangement




Photo No. 6 – Front undergear, fifth wheel and tongue arrangement

101 Ranch Wild West Show Wagon No. 32

Pg 5 of 8 | SCALE: 1/2" = 1'

SCANNED & REVISED: 11/04/2004




Photo No. 7 – Brace bar and corner construction



Photo No. 8 – Close-up of side construction


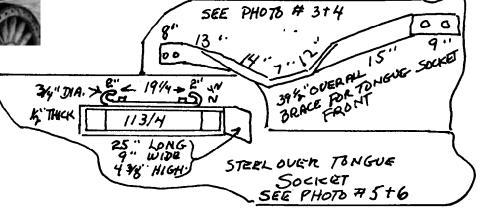
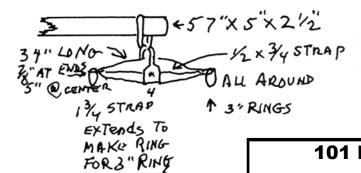


Photo No. 9 – Corner bracket, cjain and rims construction



Photo No. 10 – Front view of corner construction





SEE PHOTO #4

B G

2 AXEL BRACES
FOR FRONT

101 Ranch Wild West Show Wagon No. 32

Pg 6 of 8

SCALE: 1/2" = 1'

SCANNED & REVISED: 11/04/2004




Photo No. 11 – Side view of corner construction



Photo No. 16 – Close up of rear door




Photo No. 13 – Back view of rear undergear




Photo No. 14 – Front view of rear undergear

101 Ranch Wild West Show Wagon No. 32

